What is a Story?


A Story is where you can combine data visualizations, text, and images to create a cohesive narrative about the health and status of your community.

Stories are made up of chapters, pages and items. Chapters organize your pages into groups. Pages contain combinations of content and data visualization items. Items can be data visualizations like charts, graphs, maps or text and images.


What items can be added to Stories, and what do they look like?

DATA VISUALIZATIONS:

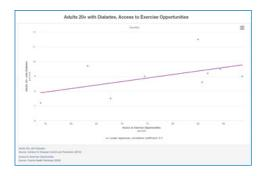
Bar Chart: Displays indicator and demographic data using rectangles of varying lengths and equal width.



Time Series Chart: Displays indicator data over multiple periods in chronological order.



Scatterplot: Displays data for two measures on a plot.



Data Map: Displays indicator and demographic data for all chosen locations.



Values and Gauges: Displays indicator or demographic values, comparisons, and related gauges.





TABLES:

Data Table: Displays indicator and demographic data for one specific time period.

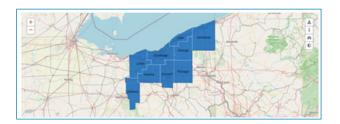


Time Series Table: Displays indicator data for one indicator over multiple periods.

Location	© Location Type	2012-2016 0	2013-2017 0	2014-2018 0	2015-2019 0	2014-2029 (
Ashland	County	54.6%	50.2%	47.8%	43.3%	48.61
Autonosa	County	44.5%	43.9%	38.9%	26.8%	30.61
Cuyahoga	County	46.6%	43.6%	43.1%	42.0%	41.11
Oemige	County	\$1.6%	46.9%	45.8%	44.3%	40.91
Lake	Courty	41.9%	41.7%	41.8%	41.6%	37.35
Lonein	County	52.6%	52.2%	50.9%	48.1%	47.01
Medina	County	49.0%	43.1%	41.9%	41.3%	40.25
Portage	County	50.5%	48.8%	9.65	47.8%	42.75
Summit	County	49.1%	47.9%	46.0%	45.7%	45.65

CUSTOM CONTENT:

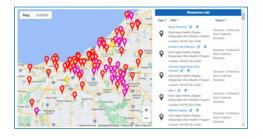
Community Map: Displays a map of all chosen locations.



Custom HTML: The field is used to create content with the Visual Editor or HTML.



Resource Library: Allows you to add either a list of resources or a mapped resource collection to your Story.



How can a Story be shared?

Stories can be added to the Healthy Northeast Ohio website as well as linked to or embedded on your organization's website.

Are you interested in creating a Story?

Stories can be created by the website administrator on the back end of Healthy Northeast Ohio. Please contact us to collaborate on a story!

Sarah Szabo, Data Analyst - sszabo@ccbh.net